Bolt-down Fuses - Rated 32 V





Description

BF2 32V fuses use Slo-Blo® technology to protect high-current wiring harnesses. Use the 300 A, 400 A, and 500 A fuses only for short circuit protection.

Features & Benefits

- Color coding indicates ampere rating
- High-contrast ampere rating stamps aid identification
- Transparent cover make it easier to see when fuse blow
- Refers to ISO 8820-5:2015

Applications

- Cars / SUVs
- Trucks
- Offroad vehicles
- Buses
- Watercraft as approved by Littelfuse®

Additional Information





Resources

Samples

See Disclaimer Notice

Specifications

Voltage Rating:	32 V DC			
Interrupting Rating:	100 A - 300 A: 2000A @ 32 VDC 400 A - 500 A: 15000A @ 32 VDC			
Recommended Environmental Temperature:	–40 °C to +125 °C			
Terminals Material:	Tin plated Copper			
Opaque Housing Material:	PET-GF33 (U.L. 94 Flammability rating – V0)			
Clear Housing Material:	PES (U.L. 94 Flammability rating – HB)			
Mounting Torque M8:	12 Nm +/- 1Nm			
Comply With:	UL 248 Special Purpose Fuse			
Refers To:	ISO 8820-5:2015			

Ordering Information

Part Name	Part Number	Current Rating (A)	Package Size	
Standard M8 Holes	153.5395.xxxx	100 - 500	200	



Bolt-down Fuses – Rated 32 V

Ratings

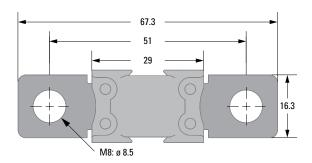
Part Number	Current Rating (A)	Housing Material Color	Test Cable Size (mm²)	Typ. Voltage Drop (mV)	Typ. Cold Resistance (mΩ)	Typ. l²t (A²s)
153.5395.6102	100		16	102	0.70	46 800
153.5395.6122	125		25	81	0.52	118 100
153.5395.6152	150		25	77	0.42	113 400
153.5395.6172	175		25	104	0.36	154 400
153.5395.6202	200		35	102	0.34	288 000
153.5395.6222	225		35	107	0.29	236 000
153.5395.6252	250		50	86	0.25	292 500
153.5395.6302 ¹	300		70	68	0.21	486 000
153.5395.6402¹	400		70	70	0.13	964 000
153.5395.6502 ¹	500		70	60	0.12	1 449 000

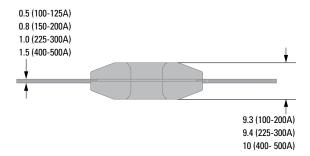
Note 1: Short Circuit Protector only

Note 2: The typical I²t is an average value calculated from the breaking capacity tests by using the melting time before the arcing occurs.

Dimensions

Dimensions in mm. Please refer to the outline drawing for dimensions and tolerances.

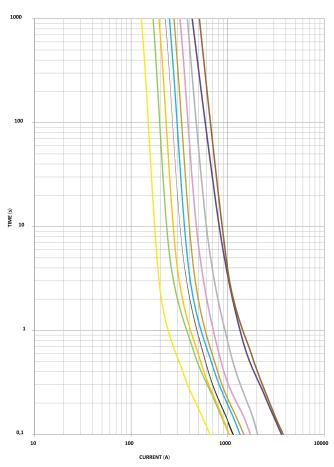






Bolt-down Fuses – Rated 32 V

Time-Current Characteristic




100 A - 250 A

% of Rating	Opening Time Min. / Max. (s)
75	-/-
100	14 400 / -
135	120 / 1800
200	1 / 15
350	0.3 / 5
600	0.1 / 1

300 A - 500 A

% of Rating	Opening Time Min. / Max. (s)
75	14 400 / -
100	-/-
135	-/-
200	1 / 15
350	0.5 / 5
600	0.1 / 1
100 A 300 A 125 A 400 A	



Note: Current recommendation may be impacted by the final condition of the application (terminals characteristics, wire size etc..). Please contact Littelfuse® for more information.

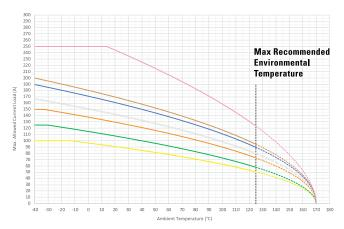


Bolt-down Fuses – Rated 32 V

Typical Derating Curves

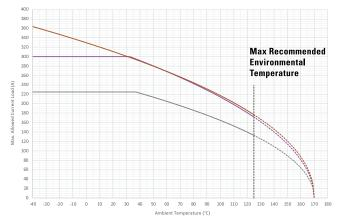
Temperature security margin is 20%.

Please contact Littelfuse® for Details Regarding Derating Test Set Up.



	Max. allowed current load (A) at ambient temperature based on typical derating						
	-40 °C	0 °C	20 °C	65 °C	85 °C	110 °C	125 °C
100 A	100	96	91	76	69	58	50
125 A	125	115	108	90	80	67	58
150 A	150	128	130	109	99	83	73
175 A	167	151	142	120	108	92	80
200 A	189	171	161	135	122	103	90
225 A	200	180	170	143	129	109	94
250 A	250	250	244	200	177	145	123
300 A	225	225	225	201	181	153	133
400 A	300	300	300	262	236	198	172
500 A	364	329	311	263	238	202	177





300 A 400 A 500 A

Note: Current recommendation may be impacted by the final condition of the application (terminals characteristics, wire size etc..). Please contact Littelfuse® for more information.

Disclaimer Notice - Information furnished is believed to be accurate and reliable. However, users should independently evaluate the suitability of and test each product selected for their own applications. Littleffuse products are not designed for, and may not be used in, all applications. Read complete Disclaimer Notice at https://www.littleffuse.com/legal/disclaimers/product-disclaimer.aspx

